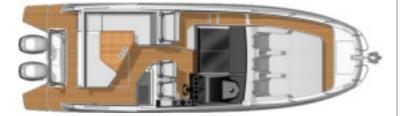


**Provisional Specifications** 

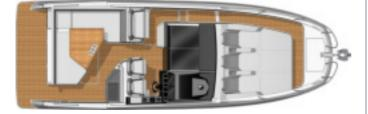
Outboard version

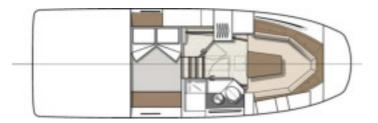




Inboard version







# GENERAL SPECIFICATIONS \* \_\_\_\_\_

• L.O.A:	9,95m	32'8"
Hull length:	9,63m	31'7"
<ul> <li>Overall width:</li> </ul>	3,35m	10'12"
Beam:	3,32m	10'11''
<ul> <li>Draught (min/max):</li> </ul>	0,80 - 1,30m	2'7'' - 4'3''
Air draft:		
- standard:	2,98m	9'9''
<ul> <li>with options:</li> </ul>	4,31m	14'2"
<ul> <li>Inboard version:</li> </ul>		
<ul> <li>Light displacement (EC):</li> </ul>	5 813kg	12,812 lbs
- Fuel tank:	2 x 360L	2 x 95 US Gal
<ul> <li>Outboard version:</li> </ul>		
<ul> <li>Light displacement (EC):</li> </ul>	5 377kg	11,851 lbs
<ul> <li>Light displacement without</li> </ul>		
engine:	4 611kg	,
- Fuel tank:	2 x 400L	2 x 106 US Gal
Water tank:	160L	42 US Gal
<ul> <li>Max engine certification:</li> </ul>	700 HP	700 HP
<ul> <li>Driving shaft length (Twin engine):</li> </ul>	XXL / 762mm	30"

#### ARCHITECTS / DESIGNERS

- Hull development: BENETEAU Powerboats
- Designers: Style & Design / Andreani Design

### EC CERTIFICATION \* \_\_\_\_\_

- Category B 8 people
  Category C 11 people

# AIR STEP SYSTEM<sup>®</sup>\_\_\_\_\_

- R.L. JEANTET
- P. TABLEAU
- M. TRONQUEZ



#### **Provisional Specifications**

# STANDARD EQUIPMENT

#### CONSTRUCTION .

#### HULL

- Technology: Air Step <sup>®</sup>
- · Patent: Beneteau
- Composition:
- Sandwich (Polyester sandwich Glass fiber Balsa core)
- White hull

#### DECK

Composition:

· Sandwich (Polyester sandwich - Glass fiber - Balsa core)

#### DECK EQUIPMENT\_

#### **MOORING LINES - MOORING**

- Stainless steel bow fitting with roller
- · Self-bailing mooring locker with hatch cover
- Eye bolt to secure mooring
- 2 Forward cleats + 2 Cleats amidships + 2 Aft cleats in aluminium, 300 mm / 12"

#### SAFETY ON DECK

- Stainless steel open pulpit
- 2 Handrails 600 mm on cockpit coamings
- 2 Handrails 600 mm on rear of cockpit bench seat
- 1 Handrail 300 mm for safety
- 3 Handrails 190 mm
- Stainless steel security door

#### COCKPIT

- Wide and deep self-bailing cockpit (Freeboard: 0,74m / 2'5")
- 8 persons saloon convertible to sun deck
- Rear bench seat with back that can be converted into sun deck: 1,80 x 0,90m / 5'11 x 2'11''
- Natural solid wood cockpit table (1,05m x 1,20m / 3'5" x 3'11"), convertible into sun pad
- Side seat with footrest
- 3 Glass holders incorporated into cockpit table
- 1 Large lockable central cockpit locker with gas piston assisted
- opening
- 1 Port cockpit locker
- 1 Space for lift raft on aft transom
- Telescopic swimming ladder
- Cockpit shower
- Aluminium fuel tanks in a sealed and ventilated compartment - Outboard version: 2 x 400L (*2 x 106 US Gal*)
- Inboard version: 2 x 360L (2 x 95 US Gal)
- 2 Fuel filler on aft freeboards
- All-round light on samson post
- Navigation lights (Port and starboard)
- Forward sun deck: 1,95m x 1,85m / 6'5" x 6'1"

#### **COCKPIT GALLEY**

- · Glass hatch cover with power-assisted closing
- · Sink with retractable tap, Storage
- 1 Gas cooker 2 burners
- Handrails
- Storage x 2
- Place for additional fridge (Option)
- 1 Cup holder
- Lighting: 5 Spot cockpit / 1 Two-tone spotlight in steering station

October 25, 2019 - (non-binding document)

#### **STEERING STATION**

- · Hard-top in polyester with built-in electric sunroof
- 1 Integrated electric wiper
- Translucent glass windscreen with access door at front
- Dashboard with location for electronics , max. 16" screen, rpm and trim
- · Fuel gauge
- 12V socket
- · Sports steering wheel
- Location for top gas throttle (Throttle and instruments delivered with pre-rigging)
- Arm-rest with glovebox storage function
- 2 Cup holders
- Fitted footrests
- Starboard stowage
- Adjustable helmsman's seat with integrated Bolster function
- Adjustable second helmsman's seat with integrated Bolster function
- Copilot hand rail
- · Port 2 passengers bench seat with integrated Bolster function
- Passenger hand rail
- · Access to the cabin via sliding door made from grey PMMA

#### INTERIOR

- Woodwork Alpi Walnut
- Brown oak laminated floors
- Interior upholstery: Cushy Limestone

#### COMPANIONWAY

- Headroom = 1,87m / 6'2"
- Galley unit + 80 L refrigerator
- Space for microwave oven 220V (optional extra)
- Lighting from 1 ceiling light

#### FORWARD CABIN

- Headroom = 1,82m / 6' • Saloon convertible into double berth (1,96 x 1,70m max / 6'5" x 5'7" mov)
- 6'5" x 5'7" max)Stowage under forward seats
- 5 Storage cubbyholes behind saloon seat backs
- 3 Upper storage cubbyholes to starboard
- 2 Port and starboard storage furniture
- Lighting:
- 4 Overhead lights
- 2 Reading lights
- Indirect lighting
- · Ventilation provided by 3 opening portholes

1 Storage furniture with toilet paper holder

· Shower separated by translucent door

• 80 L / 21 US Gal rigid holding tank

- Side glazing
- Blackout curtains

Headroom = 1,87m / 5'8"

Basin with mixer tap

• 3 Storage cupboards

1 Opening porthole

Lighting from 1 ceiling light

#### **MID-CABIN**

HFAD

• Mirror

Towel rail

· Marine toilet

- Headroom = 0,52 0,75m / 1'8 2'6"
- Berth (2,02m x 1,48m / 6'8" x 4'10")
- Panoramic hull window to port, with opening porthole
  Storage cubbyhole

· Lighting provided by 2 overhead lights and 2 reading lights

Code Beneteau M12781 (A) Eng



#### **Provisional Specifications**

### ENGINE \_

Outboard version:

- · Hydraulic steering: SEASTAR POWERassist
- Pre-rigging available as an option

Inboard version:

- Stern Drive propulsion, Choice of engines:
- Petrol version: Mercruiser 2x250 HP (2x4,5L V6 Bravo3 DTS)
- Petrol version: Mercruiser 2x300 HP (2x6,2L V8 Bravo3) +
- Joystick (Steering Mercury)
- Diesel version: Mercruiser 2x230 HP (2x3L V6 Bravo3)
- Diesel version: Mercruiser 2x260 HP (2x3L V6 Bravo3) + Joystick (Steering Mercury)
- Joystick Docking (depending on engine version)
- Fuel filter with decanter
- Seawater filter
- · Air intakes on the deck for engine compartment cooling
- Engine room foam soundproofed (In version IB)

#### ELECTRICITY \_

- 12 V electrical panel
- Installation for engine batteries delivered with the pre-rigging or refrigerator (Maximum: 3 batteries not delivered)

#### PLUMBING \_

- 1 Manual bilge pump
- 2 Electric bilge pumps
- Pressured cold water
- Hot water circuit on shore power socket or generator (Comfort Trim level)
- Water filling drain plug

# VERSION

#### STANDARD UPHOLSTERY VERSION

- · PVC NAUTILUS Asparagus + Concrete upholstery:
- Saloon cockpit
- Helmsman's seat + second helmsman's seat + passenger bench seat
- Forward sun deck 4 mattress

#### ELEGANCE UPHOLSTERY VERSION\_

- PVC SILVERTEX Plata + Sterling + Cognac upholstery:
- Saloon cockpit
- Helmsman's seat + second helmsman's seat + passenger bench seat
- Forward sun deck: 2 Mattress + Headrests + Arm rests

# **TRIM LEVEL & PACKS**

#### TRIM LEVEL

#### COMFORT TRIM LEVEL

- Electric windlass
- Bow thruster (battery not delivered)
- Water heater 25L 230V
- 230 V electrical circuit with dock plug + charger
- Cockpit courtesy lights
- ZIPWAKE automatic trim system

#### ELECTRONICS PACKS

#### ELECTRONIC PACK

- 12" GARMIN 8412 xsv Multifunction screen (chart not included)
- GARMIN GT21-TH Sensor

#### ELECTRONIC - UPGRADED PACK

- 16" GARMIN 8416 xsv Multifunction screen (chart not included)
- GARMIN GT21-TH Sensor

#### SOUND PACK

- Fusion MS-RA70N
- Amp
- 4 Exterior speakers (50 W)
- 2 Interior speakers (50 W)

#### SOUND SIGNATURE PLUS PACK

- Fusion MS-RA70N
- Amp (1 600 W)
- · 6 Signature sport chrome external speakers, blue LED (230 W)
- 2 Signature sport chrome internal speakers, blue LED (230 W)
- 1 Subwoofer

#### SPORT CHIC PACK

- · Leather covered stainless steel outside handrails
- Cockpit padding
- · Steering wheel GT upgrade



**Provisional Specifications** 

# **OPTIONS**

#### INTERIOR ACCOMMODATION / ONBOARD COMFORT\_

- 220V Microwave oven
- 220 V air conditioning inside
- · 220 V air conditioning inside with generator
- Internal carpet (Satino romantica)
- TV Antenna
- 22" TV in forward saloon/cabin
- TV pre-assembly (220V)
- Solid wood cockpit (Cockpit + Step + Bathing platform)
- Solid wood cockpit (Cockpit + Step)
- Solid wood decking on port side deck

#### EXTERIOR OPTIONS

- · Complete mooring kit
- Foredeck sunshade
- · Protective cases: console + Helmsman's seat + second helmsman's seat + passenger bench seat
- Protective cases: Forward sun deck + Cockpit bench seat, for standard upholstery
- Protective cases: Forward sun deck + Cockpit bench seat, for ELEGANCE upholstery
- Water skiing mast (double arch)
- Gas barbeque on platform
- Additional fridge (49L) in the cockpit
- Aft cockpit closing
- Kenyon grill in outside kitchen (230V 50Hz) replacing gas oven
- Grey "Perle" hull

#### ELECTRICAL SYSTEM

- · 2 Underwater lights
- Fresh water electric toilet
- Generator (4 KVA)

#### WATER SYSTEM

- Seawater electric pump
- · Direct fresh water intake from the shore

#### ENGINE

- Suzuki electronic keyless pre-rigging (2 x 300-350 CV/HP)
- Yamaha electronic pre-rigging (2 x 300-350 CV/HP)
- Yamaha JOYSTICK electronic pre-rigging (2 x 300-350 CV/HP)
- Mercury electronic pre-rigging (2 x 300-350 CV/HP Verado)
- Mercury JOYSTICK electronic pre-rigging (2 x 300-350 CV/HP Verado)

# NAVIGATION ELECTRONICS

· GARMIN 215i AIS VHF