

Hardtop & Sport fly

General Equipment list - Europe

Hardtop version:




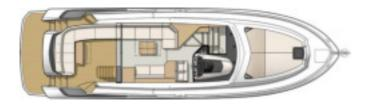




Sport fly version:







Upper galley version



GENERAL SPECIFICATIONS

• L.O.A*:	15,78 m	51'9"
Hull length:	14,17 m	46'6''
Overall width:	4,40 m	14'5"
Beam:	4,38 m	14'4''
 Light displacement (EC): 		
 Hardtop version 	12 961 kg	28,566 lbs
 Sport fly version 	13 210 kg	29,115 lbs
Air draft:		
 Hardtop version 	5,34 m	17'6''
 Sport fly version 	5,09 m	16'8''
Draught (max):	1,16 m	3'10"
 Fuel capacity: 	2 x 650 L	2 x 172 US Gal
 Freshwater capacity: 	400 L	106 US Gal
 Maximum engine power: 	2 x 320 Kw - 2 x 435 HP	2 x 435 HP
Max engine certification:	2 x 320 Kw - 2 x 435 HP	2 x 435 HP

^{* (}with aft swimming platform)

ARCHITECTS / DESIGNERS _____

- Naval Architect: Beneteau Power Boats
- Design: Nuvolari & Lenard
- Interior accommodation: Andreani Design

EC CERTIFICATION

- Category B 12 peopleCategory C 12 people

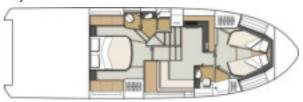
AIR STEP SYSTEM®

- · R.L. Jeantet
- P. Tableau
- M. Tronquez

3 cabins layout:



2 cabins layout:



Upper galley version





Hardtop & Sport fly

General Equipment list - Europe

STANDARD EQUIPMENT

CONSTRUCTION

HULL

- Air Step system[®]
- White hull
- · Composition:
 - Sandwich (Polyester resin Glass fiber Balsa core)
 - Hull counter moulding laminated in monolithic (Polyester resin Glass fiber)
- Moulding by infusion
- 9 opening portholes (fitted with curtains)

DECK

- · Composition:
 - Sandwich (Polyester resin Glass fiber Balsa core)
 - Deck counter moulding laminated in monolithic (Polyester resin Glass fiber)
 - Moulding by infusion

DECK EQUIPMENT

- · Courtesy light in cockpit
- Navigation lights

MOORING LINES - MOORING

- · Bow fitting with anchor securing system
- 2 000 W Electric windlass (with remote control)
- · 2 Forward cleats, 2 central and 4 aft in stainless steel

SAFETY ON DECK

- · Half open pulpit in stainless steel with guardrail and hand rail
- · 2 Stainless steel handrails on access to side decks steps
- 1 Taupe faux leather hand rail, behind the cockpit bench seat

COCKPIT

- · Access through a gate
- 8-seater outside benchseat (convertible into sunbed with optional table)
- · Space for life raft for 12 people
- · Storage locker for mooring lines and fenders
- Cockpit shower hose with hot water mixer tap / Cold water
- Swim platform
- · Access cover to the engine room
- · Access to the port side deck from the swim platform and the cockpit
- Stainless steel bathing ladder
- Garage for semi-rigid tender and engine about 2,90 m / 9'5"
- · Electrically-opened, using 2 electric struts
- · Access to engine room by the garage
- · Aft galley (Option)

SPORT FLY (only on Sport fly versions)

- Lader to access in the cockpit
- U-shaped saloon for 6 persons
- Teak table
- Two seater copilot bench, convertible into sun pad
- · Pilot seat
- Instrument panel
- Engine function indicators on 4" digital display (Volvo)
- Space for electronics (12")

INTERIOR

- · Brown oak laminated floors
- · Woodwork Alpi matt walnut (standard)
- · Woodwork brushed Alpi oak (Option)
- Teak floor in saloon (Option)
- Carpet (Option)
- · Choice of assorted interior and exterior upholsetery:
 - Marlin Brilliant White PVC (standard)
 - Twin colored Marlin Brilliant White & Valencia Sisal PVC
 - Sumbrella Chartres Dove

WHEELHOUSE

Headroom: 2.10 m / 6'11"

- · 4-panel sliding window door with curtains (mirror tinted)
- · Lights (spotlights and indirect lights)

STEERING STATION

- Transparent windscreen, black-lacquered uprights
- 2 Windscreen wipers with washers
- Demisting system
- Pilot and copilot bench with Bolster function, Black and Taupe PVC upholstery
- · White dashboard, Gloss black dashboard & Black faux leather padding
- Compass
- Engine function indicators on 4" VOLVO digital display
- USB socket (12 V)
- Valet trav
- · Space for electronics (16" or 19")
- 1 Taupe faux leather hand rail
- · 2 Cup holders
- Opening porthole (Starboard)
- Hard-top in glass fiber with built-in electric sunroof (only on Hardtop versions)

SALOON

Wheelhouse saloon:

- · 2 Large electric side glazed windows (Option)
- Bench seat 6 persons and wooden table matching the woodwork, Electric table pedestal
- 2 places facing sofa
- Stool
- Space for 32" screen television, Bose speakers (Options)
- 2 220V Sockets

LOWER SALOON (2 cabins layout)

Headroom: 1,98 m / 6'6"

- Bench seat 4 people
- Storage cupboards
- Opening hull porthole in saloon
- · 220 V socket

OR: 3RD CABIN (3 cabins layout)

- · 2 Single berths
- Marine mattress
- · Hanging locker + Storage cupboards
- · 220 V socket

GALLEY (Lower galley version)

Headroom: 1.98 m / 6'5"

- Stainless steel sink with mixer tap
- · Ceramic hob, 2 burners
- Work top in light grey Corian
- Grill oven microwave
- 190 I Fridge FreezerCutlery storage
- Rin
- · Opening hull porthole
- · Storage cupboards, Magic corner
- · Taupe lacquered finish furnishing
- 2 220V Sockets



Hardtop & Sport fly

General Equipment list - Europe

GALLEY (Upper galley version)

Headroom: 2,10 m / 6'11"

- · Galley unit:
- Stainless steel sink with mixer tap
- Ceramic hob, 2 burners
- Corian countertop
- Storage
- Bin ັ
- Drawer refrigerator (75 L)
- Low stowage space:
- Corian countertop
- Grill oven microwave
- 190 I Fridge Freezer
- Cutlery storage
- Opening hull porthole
- Storage cupboards, Magic corner
- Taupe lacquered finish furnishing
- 2 220V Sockets

OWNER'S CABIN (AFT)

Headroom: 1,89 m / 6'2"

- Double berth (1,62 m x 1,94 m / 5'4" x 6'4")
- · Bed mounted on cylinder lifts with 3 stowage compartments
- · Marine mattress with slatted base
- Padded headboard
- 2 Bedside tables, Hanger closets, 6 Storage lockers
- · Spotlight and reading lighting, & Indirect lighting
- 2 220V Sockets
- · 2 Panoramic opening porthole-fitted windows with blinds
- Space for LED 32" screen television (+ TV in option)
- Mirror

OWNER'S HEAD COMPARTMENT

Headroom: 1,95 m / 6'5"

- · Tecma electric toilet
- · Shower separated by translucent door
- · Basin with mixer tap
- · Mirror and storage space
- · Automatic shower water drainage
- · 220 V socket
- · Opening hull porthole

VIP CABIN (FORWARD)

Headroom: 1,96 m / 6'5"

- 1 Double berth (1,42 x 1,90 m / 4'8" x 6'3")
- · Marine mattress with slatted base
- · 2 Panoramic opening porthole-fitted windows with blinds
- · Hanging locker, shelves
- 220 V socket
- Spotlight and reading lighting, & Indirect lighting
- Mirror

VIP HEAD COMPARTMENT

Headroom: 1,97 m / 6'5"

- Tecma electric toilet
- · Shower separated by translucent door
- · Basin with mixer tap
- Mirror and storage space
- · Automatic shower water drainage
- · 220 V socket
- · Opening hull porthole

ENGINE

Propulsion IPS:

- Volvo 2 x IPS 600 2 x 435 HP/HP Diesel (2 x 320 Kw) EVC-E + Joystick
- · Fuel filter with decanter
- · Sea water filter
- · Air intakes on the deck for engine compartment cooling
- · Hot air extraction forced by electric ventilators
- · Engine room foam soundproofed
- · Fire extinguishing system activated from the steering station
- · Stainless steel fuel filler
- 2 x 650 L / 172 US Gal Roto moulded fuel tanks

Steering system:

- Hydraulic steering
- · 2 Drives with counter rotative propellers

Softs Volvo:

- · Trip computer
- · Cruise control
- · Single lever
- · Low speed

ELECTRICITY

- 24/220V electrical panel with Scheiber screen for controlling electrical appliances
- Radio-controlled wireless switches (without battery)
- 2 230 V 50 Hz 63A shore supply with 15 m cable
- 8 Batteries 12 V (4 Engine batteries 50 Ah + 4 Service batteries 140 Ah)
- · 2 Electric bilge pumps
- · 2 Extinguishers
- · Converter 12/24 V
- · Battery charger 24 V 60 Ah
- Interior sockets 220 V
- · Spotlight and reading lighting

PLUMBING

- 1 400 L / 106 US Gal Rotational moulded water tank
- · Stainless steel water filler
- · Water pump for pressurising hot/cold water system
- 60 L / 16 US Gal water heater working off engine exchanger and 220 V



Hardtop & Sport fly

General Equipment list - Europe

TRIM LEVEL & PACKS

TRIM LEVEL

	ESSENTIAL	LOUNGE
Ship Control	•	•
Garmin 17" multi-function GPS screen and Depth sounder	•	
For Sport fly version: Garmin 12" screen on flying bridge	•	•
 Atoll audio system, Bose 2.1 speakers in the saloon and Fusion speakers in the cockpit (+ For Sport fly version: Speakers on flying bridge) 	-	-
Teak slatted cockpit	•	•
Teak slatted swim platform		
Storage cupboard, in the cockpit		•
Tender launching system (winch and rollers)		•
Teak cockpit table, convertible into sunpad (including electric pedestal, cushion and table cover)		•
Forward sun mattress with adjustable backrest		
Luxe leather steering wheel		•

PACKS

ELECTRONIC PACK

- Fitted Auto pilot
- · Garmin Broadband 4G Radar
- · Wifi connection module for ipad
- · Rear camera
- VHF + AIS Garmin
- · For Sport fly version: Dual-station VHF

SPORT CHIC PACK

- · Luminous ceiling, in master cabin
- Faux leather furniture tops
- 2 Mattress, in master cabin

OPTIONS

INTERIOR / ONBOARD COMFORT

- Mediterranean Air conditioning 57 000 BTU 220 V
- Tropical Air conditioning 63 000 BTU 220 V
- Forced air heating fuel (in wheelhouse, Cabins, Lower saloon)
- Dishwasher
- · 32" TV with audio system and Bose 2.1 speakers, in master cabin
- 32" TV connected to the au audio system and Bose 2.1 speakers, in saloon
- · 22" TV with audio system and Fusion speakers, in the VIP cabin
- Washer dryer 220 V / 50 Hz
- Marlin Brilliant White & Valencia Sisal two-colour PVC saloon upholstery
- Sumbrella Chartres Dove Saloon upholstery
- Taupe carpet
- Ivory carpet
- · Carpet Berber Dune
- Freezer
- · Central vacuum system
- Yacht Case Elle Deco "Arts de la table"
- 220 V, 2 kVA inverter
- Mosquito screens
- Venitian blinds, in saloon
- · Teak floor, in saloon (does not include the steering station)
- Drawer refrigerator (75 L), in the saloon

EXTERIOR

- Marlin Brilliant White & Valencia Sisal two-colour PVC exterior upholstery
- Sumbrella Chartres Dove outside upholstery
- Protective covers, outside upholsteries
- Side electric wheelhouse windows
- · Exterior Sunworker black windscreen curtains
- Retractable black electric blind, in the cockpit (only on Hardtop versions)
- Aft galley (On bathing platform)
- · Hydraulic swim platform (max load 350Kg)
- · Integrated hydraulic gangway
- Fresh water deck washing pump
- Complete mooring kit
- Bow thruster
- 11 kVA Generator / 50 Hz ONAN (220 V)
- Additional Joystick in the cockpit
- Underwater light
- Tender supports built into the swim platform
- Williams Minijet 280 Tender
- · Grey blue and white hull
- Hull covering
- Graphite Fly bimini (only on Sport fly versions)
- Aft cockpit closing Graphite (only on Sport fly versions)
- Drawer fridge on Sport fly (only on Sport fly versions)
- · Icemaker, in the cockpit
- · Automatic trim tabs (Zipwake)